# Market Outlook

January 29, 2020

# **Market Cues**

Indian markets are likely to open positive tracking global indices and SGX Nifty.

The US stocks showed a strong move back to the upside during trading on Tuesday. The major averages moved significantly higher but remain well off their recent, record highs. The Dow increased by 0.7 percent to 28,723 and the Nasdaq jumped by 1.4 percent to 9,270.

UK stocks were flat to slightly higher on Tuesday as investors sought bargains after recent selloff on concerns over the corona virus outbreak in China. The benchmark FTSE 100 were almost flat at 7,417.

On domestic front, Indian shares failed to hold early gains on Tuesday as corona virus-related worries persisted and caution set in ahead of the Union Budget due later this week, with investors expecting strong measures to revive sagging growth. The benchmark, BSE Sensex fell by 0.5 percent to 40,967.

# **Stock Action**

- Exit Maruti Suzuki at CMP:₹7,065
- Exit Siyaram at CMP: ₹ 226
- Exit Music Broadcast at CMP: ₹28

Detailed analysis on Pg2

## **Investor's Ready Reckoner**

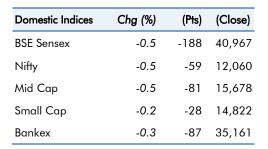
Key Domestic & Global Indicators

Stock Watch: Latest investment recommendations on 150+ stocks Refer Pg5 onwards

## **Top Picks**

Company	Sector	Rating	CMP (₹)	Targe <del>l</del> (₹)	Upside (%)
Hawkins Cooker	Others	Виу	4,332	4,732	9.2
Larsen & Toubro	Others	Buy	1,347	1,850	37.3
KEI Industries	Miscellaneous	Виу	577	658	14.1
Ultratech Cement	Financials	Buy	4,609	4,982	8.1

More Top Picks on Pg4



Powered By

📥 Angel Broking

Service Truly Personalized

Global Indices	Chg (%)	(Pts)	(Close)
Dow Jones	0.7	187	28,723
Nasdaq	1.4	130	9,270
FTSE	0.0	5	7,417
Nikkei	-0.6	-128	23,216
Hang Seng	0.2	41	27,950
Shanghai Com	-2.8	-84	2,977

Advances / Declines	BSE	NSE
Advances	990	618
Declines	1,542	1,165
Unchanged	174	363

Volumes (₹ Cr)	
BSE	2,383
NSE	38,821

Net Inflows (₹ Cr)	Net	Mtd	Ytd
FII	29	13,750	13,779
*MFs	-423	431	431

Top Gainers	Price (₹)	Chg (%)
RELINFRA	22	4.8
AARTIIND	903	5.7
MPHASIS	926	4.0
KRBL	297	6.3
NAVINFLUOR	1206	9.2

Top Losers	Price (₹)	Chg (%)
LAXMIMACH	3363	-7.0
VEDL	142	-4.5
TORNTPHARM	1910	-5.8
DHFL	15	-4.8
ITI	83	-6.1
As on Jan 28, 2019		

Angel Broking Wins Global Marketing Excellence Awards Across 90 Countries



LAUNCH OF THE YEAR

TECHNOLOGY EFFECTIVENESS **ARQ** www.angelbroking.com





# **Stock Action**

### Exit Maruti Suzuki – Cmp: ₹7,065

After a fall in sales numbers in H1 FY20, Q3 FY20 sales numbers were flat on account of festive buying. Q3FY20 numbers have also come in below street estimates due to fall in realizations. Going forward competitive intensity is also likely to increase. As upsides are limited from current level we would recommend to exit the stock at current levels.

### Exit Siyaram at CMP: ₹226

Over the last 4-5 quarters, Siyaram Silk has reported poor financial performance due to slowdown in their branded textiles. Thus, we recommend exit from stock at current market price

#### Exit Music Broadcast at CMP: ₹28

Over the last 4-5 quarters, music broadcast has reported poor financial performance due to slowdown in economy that affected overall ad spend. Thus, we recommend exit from stock at current market price.

# **Economic and Political News**

- India for elimination of trade-distorting subsidies on agriculture in WTO
- Despite kharif loss, Centre pegs 7% rise in 2019-20 onion output
- Irdai issues norms to protect group policyholders of merging state banks
- Onion prices slip 40% in a week on increased supply across the country

# **Corporate News**

- Godfrey Philips denies promoters selling stake, Lalit Modi slams company
- ED arrests DHFL CMD Wadhawan for not cooperating in Mirchi PMLA case
- Allcargo boosts single-largest investor status in Gati, ups stake to 20.8%
- Godrej Appliances to quadruple AC manufacturing capacity by next year
- Coal stocks at power plants rise as Coal India steps up production







Powered By

# Quarterly Bloomberg Brokers Consensus Estimate

### Bajaj Finance Ltd – January 29, 2020

Particulars (₹ cr)	3QFY20E	3QFY19	у-о-у (%)	2QFY20	q-o-q (%)
PAT	1,482	1023	44.9	1,377	7.6

### Bajaj Finserv Ltd – January 29, 2020

Particulars (₹ cr)	3QFY20E	3QFY19	у-о-у (%)	2QFY20	q-o-q (%)
PAT	819	851	-3.7	1,204	-32.0

### Tata Power Company Ltd – January 29, 2020

Particulars (₹ cr)	3QFY20E	3QFY19	у-о-у (%)	2QFY20	q-o-q (%)
Sales	7,666	7,707	-0.5	7678.0	-0.2
EBIDTA	1999	1,432	39.6	1812.0	10.3
%	26.1	18.6		23.6	
PAT	269	127	111.9	270.0	-0.3

### Pidilite Industries Ltd – January 29, 2020

Particulars (₹ cr)	3QFY20E	3QFY19	у-о-у (%)	2QFY20	q-o-q (%)
Sales	1,920	1,848	3.9	1,807	6.2
EBIDTA	414	341	21.4	368	12.5
%	21.6	18.5		20.4	
PAT	300	219	37.0	324	-7.4

### Godrej Consumer Products Ltd – January 29, 2020

Particulars (₹ cr)	3QFY20E	3QFY19	у-о-у (%)	2QFY20	q-o-q (%)
Sales	2,790	2,724	2.4	2,630	6.1
EBIDTA	654	609	7.4	572	14.4
%	23.5	22.4		21.7	
PAT	450	424	6.2	414	8.7

### Crompton Greaves Consumer Electricals Ltd – January 29, 2020

Particulars (₹ cr)	3QFY20E	3QFY19	у-о-у (%)	2QFY20	q-o-q (%)
Sales	1,113	1,030	8.0	1,076	3.4
EBIDTA	136	126	8.2	130	4.8
%	12.2	12.2		12.1	
PAT	101	80	25.9	111	-9.3

Angel Broking Wins Global Marketing Excellence Awards Across 90 Countries LAUNCH OF THE YEAR

TECHNOLOGY EFFECTIVENESS



# Angel Broking<sup>®</sup> Service Truly Personalized

# **Top Picks**

Company	Market Cap (₹ Cr)	CMP (₹)	Target (₹)	Upside (%)	Rationale
Safari Industries	1,387	621	1,000	61.2	Third largest brand play in luggage segment Increased product offerings and improving distribution network is leading to strong growth in business. Likely to post robust growth for next 3-4 years
Parag Milk Foods	1,205	143	200	39.6	One of the leading Indian dairy products companies in India created strong brands in dairy products. Rising revenue share of high-margin Value Added Products and reduction in interest cost is likely to boost margins and earnings in next few years.
KEI Industries	4,585	577	658	14.1	High order book execution in EPC segment, rising B2C sales and higher exports to boost the revenues and profitability
Hawkins Cooker	2,292	4,332	4,732	9.2	We forecast HCL to report healthy top-line CAGR of ~14% to `976cr over FY19-22E on the back of government initiatives, new product launches, strong brand name and wide distribution network. On the bottom-line front, we estimate ~23% CAGR to `100cr due to strong revenue and operating margin improvement
RBL Bank	17,262	340	410	20.7	We believe advance to grow at a healthy CAGR of 35% over FY18-20E. Below peers level ROA (1.2% FY18) to expand led by margin expansion and lower credit cost.
Larsen & Toubro	1,89,084	1,347	1,850	37.3	The company has a strong order backlog of ~₹ 3lakh cr. and a very strong pipeline of ₹9 lakh cr. for FY2020. We are positive on the prospects of the Company given the Government's thrust on Infrastructure with over 100lakh cr. of investments lined up over the next 5 years. Reduction in tax rate for domestic companies to 22% from 30% will improve profitability for the company.
Ultratech Cement	1,33,015	4,609	4,982	8.1	Post merger of Century textile's cement division of 13.4mn TPA from H2FY20 company will have ~110mn TPA of capacity with a dominant position in West and central India. We are positive on the long term prospects of the Company given ramp up from acquired capacities and pricing discipline in the industry. Reduction in tax rate for domestic companies to 22% from 30% will improve profitability for the company.



TECHNOLOGY EFFECTIVENESS NRQ <u>www.angelbroking.com</u>





# Angel Broking<sup>®</sup> Service Truly Personalized

# **Fundamental Call**

Company	Market Cap (₹ Cr)	CMP (₹)	Target (₹)	Upside (%)	Rationale
CCL Products	2,633	198	360	81.9	CCL is likely to maintain the strong growth trajectory over FY18-20 backed by capacity expansion and new geographical foray
LT Finance Holding	23,908	119	150	25.8	L&T Fin's new management is on track to achieve ROE of 18% by 2020 and recent capital infusion of `3000cr would support advance growth.
Aditya Birla Capital	23,792	103	118	14.7	We expect financialisation of savings and increasing penetration in Insurance & Mutual fund would ensure steady growth.
Bata India	23,553	1,833	1,865	1.8	BIL is the largest footwear retailer in India, offering footwear, accessories and bags across brands. We expect BIL to report net PAT CAGR of ~16% to ~`3115cr over FY2018-20E mainly due to new product launches, higher number of stores addition and focus on women's high growth segment and margin improvement
Amber Enterprises	4,615	1,468	NA	NA	Market leader in the room air conditioner (RAC) outsourced manufacturing space in India with a market share of 55.4%. It is a one-stop solutions provider for the major brands in the RAC industry and currently serves eight out of the 10 top RAC brands in India
Shriram Transport Finance	24,489	1,079	1,410	30.6	SHTF is in the sweet spot with benefits from stronger CV volumes, NIMs unaffected by rising bond yields on the back of stronger pricing power and an enhancing ROE by 750bps over FY18- 20E, supported by decline in credit cost.
Nilkamal	2,152	1,443	NA	NA	We forecast Nilkamal to report top-line CAGR of ~9% to ₹2,635cr over FY17-20E on the back of healthy demand growth in plastic division. On the bottom-line front, we estimate ~10% CAGR to ₹162cr owing to improvement in volumes.
Inox Wind	934	42	NA	NA	We expect Inox Wind to report exponential growth in top-line and bottom-line over FY19-20E. The growth would be led by changing renewable energy industry dynamics in favor of wind energy segment viz. changes in auction regime from Feed-In-Tariff (FIT) to reverse auction regime and Government's guidance for 10GW auction in FY19 and FY20 each.
Jindal Steel & Power Limited	17,891	175	NA	NA	We expect JSPL's top line to grow at 27% CAGR over FY19-FY20 on the back of strong steel demand and capacity addition. On the bottom line front, we expect JSPL to turn in to profit by FY19 on back of strong operating margin improvement.



TECHNOLOGY EFFECTIVENESS NRQ www.angelbroking.com



MASTER BRAND 2016



# Continued...

Company	Market Cap (₹ Cr)	CMP (₹)	Target (₹)	Upside (%)	Rationale
GIC Housing Finance	821	153	NA	NA	We expect loan book to grow at 24.3% over next two year; change in borrowing mix will help in NIM improvement
GMM Pfaudler	3,671	2,511	NA	NA	GMM Pfaudler Limited (GMM) is the Indian market leader in glass-lined (GL) steel equipment. GMM is expected to cross CAGR 15%+ in revenue over the next few years mainly led by uptick in demand from user industries and it is also expecting to increase its share of non-GL business to 50% by 2020.
ICICI Bank	3,41,712	528	590	11.7	Well capitalized with CAR of 18.1% which gives sufficient room to grow asset base. Faster resolution of NPA would reduce provision cost, which would help to report better ROE.

Source: Company, Angel Research



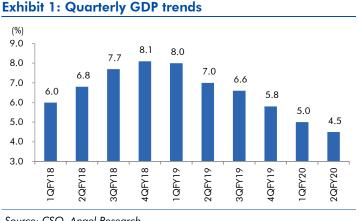






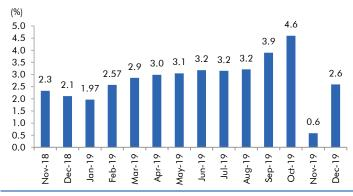
# Powered By Angel Broking Service Truly Personalized

# Macro watch



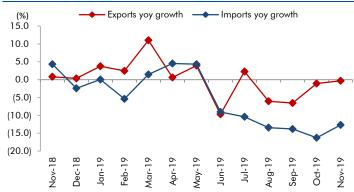
Source: CSO, Angel Research

# Exhibit 3: Monthly CPI inflation trends



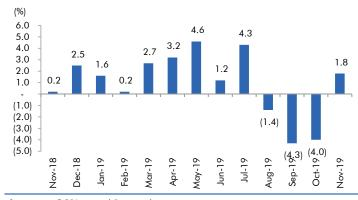
Source: MOSPI, Angel Research

# **Exhibit 5: Exports and imports growth trends**



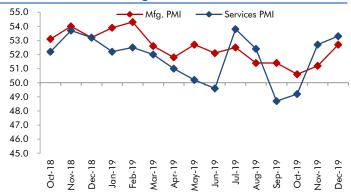
Source: Bloomberg, Angel Research As of 16 January, 2020





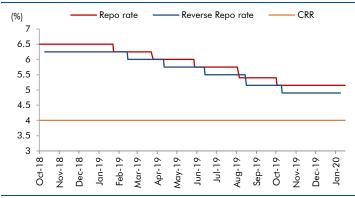
Source: MOSPI, Angel Research

### Exhibit 4: Manufacturing and services PMI



Source: Market, Angel Research; Note: Level above 50 indicates expansion

## **Exhibit 6: Key policy rates**



Source: RBI, Angel Research

LAUNCH OF THE YEAR **ARQ** 

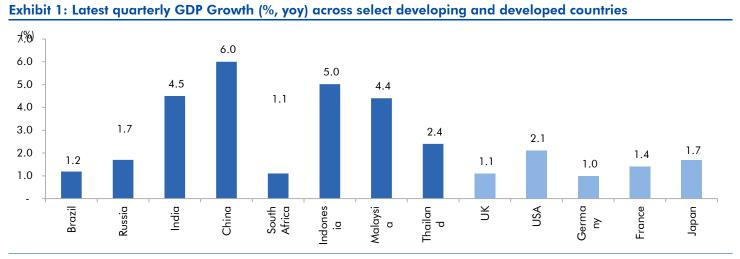
**TECHNOLOGY EFFECTIVENESS** ARQ <u>www.angelbroking.com</u>



# **Global watch**

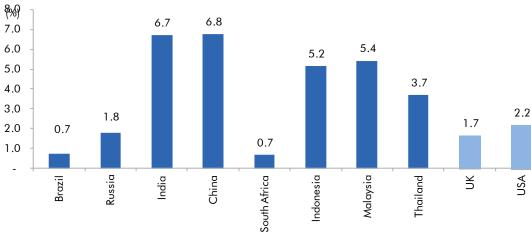
👬 Angel Broking

Service Truly Personalized

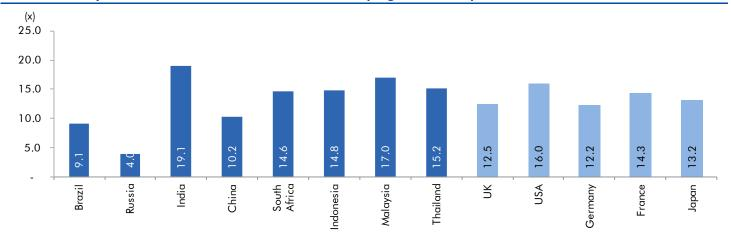


Source: Bloomberg, Angel Research





Source: IMF, Angel Research



### Exhibit 3: One year forward P-E ratio across select developing and developed countries

Source: IMF, Angel Research As of 16 Jan, 2020

Angel Broking Wins Global Marketing Excellence Awards Across 90 Countries LAUNCH OF THE YEAR

TECHNOLOGY EFFECTIVENESS



Powered By

2.0

Germany

1.6

France

1.5

Japan

MASTER BRAND 2016

# Angel Broking® Service Truly Personalized



				Return	s (%)
Country	Name of index	Closing price	1M	3M	1YR
Brazil	Bovespa	117632	5.1	12.6	25.1
Russia	Micex	3130	4.1	15.3	27.9
India	Nifty	12301	2.1	7.6	13.0
China	Shanghai Composite	3086	3.4	3.2	20.1
South Africa	Тор 40	51725	1.2	1.3	8.2
Mexico	Mexbol	44773	0.9	3.5	2.7
Indonesia	LQ45	1028	2.7	7.2	0.9
Malaysia	KLCI	1576	0.4	0.6	-6.1
Thailand	SET 50	1067	1.7	-1.7	1.1
USA	Dow Jones	28939	2.5	7.1	20.3
UK	FTSE	7622	1.4	5.7	10.5
Japan	Nikkei	23906	-0.2	7.7	17.2
Germany	DAX	13456	0.4	6.5	23.6
France	CAC	6040	0.8	5.9	26.2

Source: Bloomberg, Angel Research As of 16 January, 2020

Angel Broking Wins Global Marketing Excellence Awards Across 90 Countries



TECHNOLOGY EFFECTIVENESS 1





MASTER BRAND 2016 着 À Angel Broking

# Angel Broking® Service Truly Personalized



## Exhibit 7: Historical Angel Top Picks/Fundamental Calls

Current Status	Target/Revised Price	Reco Price	Stocks	Top Picks/Fundamental	Date Added
Open	4,353	3,591	Hawkins Cooker	Top Picks	13-01-2020
Hold		55	Inox Wind	Fundamental	06-06-2019
Open	127	107	Inox Wind	Top Picks	10-08-2018
Closed(08/11/2019)		6075	TTK Prestige	Top Picks	08-11-2019
Open	8,200	7,206	TTK Prestige	Top Picks	30-11-2018
Open	7,500	6,206	TTK Prestige	Top Picks	09-08-2018
Closed(07/10/2019)		460	Aurobindo Pharma	Fundamental	07-10-2019
Hold		610	Aurobindo Pharma	Fundamental	26-09-2019
Open	870	759	Aurobindo Pharma	Top Picks	07-09-2019
Open	780	603	Aurobindo Pharma	Top Picks	06-07-2018
Open	410	312	RBL Bank	Top Picks	31-10-2019
Open	650	500	RBL Bank	Top Picks	22-07-2019
Open	775	649	RBL Bank	Top Picks	04-04-2019
Open	690	626	RBL Bank	Top Picks	30-08-2018
Open	670	565	RBL Bank	Top Picks	06-07-2018
Closed(02/12/2019)		64	Yes Bank	Fundamental	02-12-2019
Hold		98	Yes Bank	Fundamental	18-07-2019
Hold		168	Yes Bank	Fundamental	30-04-2019
Open	280	214	Yes Bank	Top Picks	25-01-2019
Open	435	370	Yes Bank	Top Picks	27-07-2019
Open	418	348	Yes Bank	Top Picks	06-07-2018
Hold		94	Jindal Steel & Power	Fundamental	05-10-2019
Open	250	152	Jindal Steel & Power	Top Picks	24-05-2019
Open	249	135	Jindal Steel & Power	Top Picks	07-02-2019
Open	320	175	Jindal Steel & Power	Top Picks	15-11-2018
Open	350	222	Jindal Steel & Power	Top Picks	30-06-2018
Hold	1410	1,090	Shriram Transport Finance Com	Fundamental	22-01-2020
Open	1410	1,156	Shriram Transport Finance Com	Top Picks	30-10-2019
Open	1385	1,000	Shriram Transport Finance Com	Top Picks	07-08-2019
Open	1470	1,106	Shriram Transport Finance Com	Top Picks	25-05-2019
Open	1,764	1,466	Shriram Transport Finance Com	Top Picks	20-06-2018

Source: Company, Angel Research



LAUNCH OF THE YEAR

7

TECHNOLOGY EFFECTIVENESS ARQ <u>www.angelbroking.com</u>





### Exhibit 8: Historical Angel Top Picks/Fundamental Calls

Current Status	Target/Revised Price	Reco Price	Stocks	Top Picks/Fundamental	Date Added
Hold	1,865	1,538	Bata India	Fundamental	03-09-2019
Open	1,525	1,310	Bata India	Top Picks	03-08-2019
Open	1,479	1,189	Bata India	Top Picks	13-02-2019
Open	1,243	1,008	Bata India	Top Picks	03-11-2018
Open	1,007	918	Bata India	Top Picks	30-07-2018
Open	955	842	Bata India	Top Picks	23-07-2018
Open	948	862	Bata India	Top Picks	01-07-2018
Open	896	779	Bata India	Top Picks	18-06-2018
Hold		1,209	Amber Enterprises	Fundamental	09-01-2020
Open	1100	901	Amber Enterprises	Top Picks	25-09-2019
Open	910	637	Amber Enterprises	Top Picks	16-02-2019
Open	1135	939	Amber Enterprises	Top Picks	08-08-2018
Open	1,230	1,026	Amber Enterprises	Top Picks	14-06-2018
Closed(07/11/2019)		580	M&M	Top Picks	07-11-2019
Open	724	550	M&M	Top Picks	09-08-2019
Open	850	626	M&M	Top Picks	15-02-2019
Open	1050	918	M&M	Top Picks	07-06-2018
Open	990	860	M&M	Top Picks	04-05-2018
Closed(22/01/2020)		1244	HDFC Bank	Fundamental	22-01-2020
Hold	1390	1278	HDFC Bank	Fundamental	20-01-2020
Open	1390	1241	HDFC Bank	Top Picks	23-10-2019
Open	2620	2264	HDFC Bank	Top Picks	23-07-2019
Open	2500	2145	HDFC Bank	Top Picks	22-01-2019
Open	2350	2158	HDFC Bank	Top Picks	24-07-2018
Open	2315	1944	HDFC Bank	Top Picks	02-05-2018
Closed(17/08/2018)	1016	573	Matrimony.com Ltd	Top Picks	04-05-2018
Open	984	781	Matrimony.com Ltd	Top Picks	20-04-2018
Open	200	149	Parag Milk Foods Limited	Top Picks	25-10-2019
Open	306	190	Parag Milk Foods Limited	Top Picks	07-08-2019
Open	359	211	Parag Milk Foods Limited	Top Picks	12-02-2019
Open	330	256	Parag Milk Foods Limited	Top Picks	06-11-2018
Open	410	310	Parag Milk Foods Limited	Top Picks	15-05-2018

Angel Broking<sup>®</sup> Service Truly Personalized

Source: Company, Angel Research



7

TECHNOLOGY EFFECTIVENESS ARQ www.angelbroking.com





# **Exhibit 9: Historical Angel Top Picks/Fundamental Calls**

Date Added	Top Picks/Fundamental	Stocks	Reco Price	Target/Revised Price	Current Status
16-04-2018	Top Picks	Parag Milk Foods Limited	249	333	Open
15-01-2020	Fundamental	GMM Pfaudler Limited	1,986		Hold
19-11-2019	Top Picks	GMM Pfaudler Limited	1688	2059	Open
23-09-2019	Top Picks	GMM Pfaudler Limited	1520	1740	Open
11-06-2019	Top Picks	GMM Pfaudler Limited	1470	1570	Open
13-03-2019	Top Picks	GMM Pfaudler Limited	1265	1400	Open
27-08-2018	Top Picks	GMM Pfaudler Limited	1,170	1,287	Open
18-08-2018	Top Picks	GMM Pfaudler Limited	1,024	1,200	Open
07-08-2018	Top Picks	GMM Pfaudler Limited	984	1,100	Open
29-06-2018	Fundamental	GMM Pfaudler Limited	932	1,020	Open
14-05-2018	Fundamental	GMM Pfaudler Limited	818	900	Open
06-04-2018	Fundamental	GMM Pfaudler Limited	712	861	Open
06-12-2019	Fundamental	Ashok Leyland	75		Closed(06/12/2019)
06-06-2019	Fundamental	Ashok Leyland	70		Hold
17-08-2018	Top Picks	Ashok Leyland	128	156	Open
07-03-2018	Fundamental	Ashok Leyland Ltd	139	163	Closed (26/04/2018)
16-12-2019	Fundamental	Greenply Industries	160		Closed(16/12/2019)
31-05-2018	Fundamental	Greenply Industries	256	364	Open
03-03-2018	Fundamental	Greenply Industries	340	395	Open
43816	Top Picks	Safari Industries	623	807	Open
27-08-2018	Top Picks	Safari Industries	974	1,071	Open
14-08-2018	Top Picks	Safari Industries	868	1,000	Open
07-08-2018	Top Picks	Safari Industries	788	870	Open
16-07-2018	Top Picks	Safari Industries	693	800	Open
16-04-2018	Top Picks	Safari Industries	651	750	Open
21-02-2018	Top Picks	Safari Industries	532	650	Open
31-05-2018	Top Picks	HSIL Ltd	348		Closed (31/05/2018)
16-02-2018	Top Picks	HSIL Ltd	433	510	Open
04-11-2019	Fundamental	Elantas Beck India Ltd.	2500		Closed(04/11/2019)
07-02-2018	Fundamental	Elantas Beck India Ltd.	2155	2500	Open

Angel Broking<sup>®</sup> Service Truly Personalized

Source: Company, Angel Research



7

TECHNOLOGY EFFECTIVENESS ARQ www.angelbroking.com 1



### Exhibit 10: Historical Angel Top Picks/Fundamental Calls

Current Status	Target/Revised Price	Reco Price	Stocks	Top Picks/Fundamental	Date Added
Hold	590	536	ICICI Bank	Top Picks	27-01-2020
Open	590	526	ICICI Bank	Top Picks	09-12-2019
Open	532	437	ICICI Bank	Top Picks	29-10-2019
Open	490	431	ICICI Bank	Top Picks	25-05-2019
Open	460	343	ICICI Bank	Top Picks	15-02-2019
Open	411	307	ICICI Bank	Top Picks	30-07-2018
Open	416	352	ICICI Bank	Top Picks	01-02-2018
Open	118	93	Aditya Birla Capital	Fundamental	06-09-2019
Open	118	89	Aditya Birla Capital	Top Picks	09-08-2019
Open	130	102	Aditya Birla Capital	Top Picks	04-06-2019
Open	218	167	Aditya Birla Capital	Top Picks	01-02-2018
Open	360	278	CCL Products	Fundamental	04-01-2018
Open	2178	1880	Nilkamal Ltd	Fundamental	03-01-2018
Closed (15/01/2018)	850	693	Capital First Ltd	Fundamental	01-01-2018
Closed	247	205	Shreyans Industries Ltd	Fundamental	30-12-2017
Closed (09/05/2018)	160		Prism Cement Ltd	Fundamental	09-05-2018
	131	118	Prism Cement Ltd	Fundamental	21-12-2017
Closed (17/01/2018)	114	92	Menon Bearings Limited	Fundamental	18-12-2017
Closed (09/02/2018)	244	188	Ruchira Papers Ltd.	Top Picks	14-12-2017
Closed(17/05/2018)		280	Century Plyboards India	Top Picks	17-05-2018
Open	400	317	Century Plyboards India	Top Picks	28-11-2017
Closed(18/06/2018)		85	LT Foods	Top Picks	19-12-2017
	96	74	LT Foods	Top Picks	06-11-2017
Closed (01/12/2017)	1277	1111	Endurance Technologies Ltd	Fundamental	16-10-2017
Hold		252	GIC Housing	Fundamental	06-06-2019
Open	655	533	GIC Housing	Top Picks	11-09-2017
Hold		58	Music Broadcast Limited	Fundamental	06-06-2019
Open	475	404	Music Broadcast Limited	Top Picks	10-10-2017
Open	434	368	Music Broadcast Limited	Top Picks	20-07-2017
Hold			L&T Finance Holding	Fundamental	
Open	210	171	L&T Finance Holding	Fundamental	03-05-2018
Closed (28/8/2017)	179	149	L&T Finance Holdings Ltd	Fundamental	07-07-2017

Angel Broking<sup>®</sup> Service Truly Personalized

Source: Company, Angel Research



TECHNOLOGY EFFECTIVENESS ARQ www.angelbroking.com

7





## Exhibit 11: Historical Angel Top Picks/Fundamental Calls

Date Added	Top Picks/Fundamental	Stocks	Reco Price	Target/Revised Price	Current Status
06-07-2017	Fundamental	Syngene International	478	564	Closed (1/3/2018)
28-01-2020	Top Picks	Maruti	7,065	7,783	Closed
30-07-2019	Top Picks	Maruti	5558	7,783	Open
29-10-2018	Top Picks	Maruti	6705	8,552	Open
27-07-2017	Top Picks	Maruti	9315	10820	Open
05-06-2017	Top Picks	Karur Vysya Bank	127	100	Closed (12/03/2018)
21-01-2020	Top Picks	KEI Industries	517	658	Open
13-11-2019	Fundamental	KEI Industries	542		Hold
07-08-2019	Top Picks	KEI Industries	464	556	Open
12-02-2019	Top Picks	KEI Industries	349	486	Open
23-05-2018	Top Picks	KEI Industries	481	589	Open
21-05-2018	Top Picks	KEI Industries	433	508	Open
25-01-2018	Top Picks	KEI Industries	400	486	Open
04-01-2017	Top Picks	KEI Industries	167	207	Open
31-05-2018	Top Picks	Alkem Lab	1978		Closed (31/05/2018)
01-12-2016	Top Picks	Alkem Lab	1700	2441	Open
17-10-2016	Top Picks	Asian Granito	267	534	Closed (18/02/2018)
17-05-2018	Top Picks	TV Today Network	460		Closed (17/05/2018)
04-08-2016	Top Picks	TV Today Network	297	603	Open
30-01-2019	Fundamental	DHFL	162		Closed(30/01/2019)
05-04-2016	Top Picks	DHFL	189	720	Open
25-06-2018	Top Picks	Navkar Corporation	207		Closed(25/06/2018)
05-01-2016	Top Picks	Navkar Corporation	207	265	Open
09-12-2019	Top Picks	Blue Star	813		Closed(09/12/2019)
08-12-2015	Top Picks	Blue Star	357	867	Open
06-06-2019	Fundamental	Siyaram Silk Mills	337		Hold
30-10-2015	Top Picks	Siyaram Silk Mills	186	851	Open

Angel Broking<sup>®</sup> Service Truly Personalized

Source: Company, Angel Research



7

TECHNOLOGY EFFECTIVENESS ARQ www.angelbroking.com



1

MASTER BRAND 2016 🚔 À Angel Broking

Research Team Tel: 022 - 39357800

E-mail: research@angelbroking.com

Angel Broking

Service Truly Personalized

Website: www.angelbroking.com

Powered B

### **DISCLAIMER:**

Angel Broking Limited (hereinafter referred to as "Angel") is a registered Member of National Stock Exchange of India Limited, Bombay Stock Exchange Limited, Metropolitan Stock Exchange Limited, Multi Commodity Exchange of India Ltd and National Commodity & Derivatives Exchange Ltd It is also registered as a Depository Participant with CDSL and Portfolio Manager and Investment Adviser with SEBI. It also has registration with AMFI as a Mutual Fund Distributor. Angel Broking Limited is a registered entity with SEBI for Research Analyst in terms of SEBI (Research Analyst) Regulations, 2014 vide registration number INH000000164. Angel or its associates has not been debarred/ suspended by SEBI or any other regulatory authority for accessing /dealing in securities Market. Angel or its associates/analyst has not received any compensation / managed or co-managed public offering of securities of the company covered by Analyst during the past twelve months.

This document is solely for the personal information of the recipient, and must not be singularly used as the basis of any investment decision. Nothing in this document should be construed as investment or financial advice. Each recipient of this document should make such investigations as they deem necessary to arrive at an independent evaluation of an investment in the securities of the companies referred to in this document (including the merits and risks involved), and should consult their own advisors to determine the merits and risks of such an investment.

Reports based on technical and derivative analysis center on studying charts of a stock's price movement, outstanding positions and trading volume, as opposed to focusing on a company's fundamentals and, as such, may not match with a report on a company's fundamentals. Investors are advised to refer the Fundamental and Technical Research Reports available on our website to evaluate the contrary view, if any

The information in this document has been printed on the basis of publicly available information, internal data and other reliable sources believed to be true, but we do not represent that it is accurate or complete and it should not be relied on as such, as this document is for general guidance only. Angel Broking Limited or any of its affiliates/ group companies shall not be in any way responsible for any loss or damage that may arise to any person from any inadvertent error in the information contained in this report. Angel Broking Limited has not independently verified all the information contained within this document. Accordingly, we cannot testify, nor make any representation or warranty, express or implied, to the accuracy, contents or data contained within this document. While Angel Broking Limited endeavors to update on a reasonable basis the information discussed in this material, there may be regulatory, compliance, or other reasons that prevent us from doing so.

This document is being supplied to you solely for your information, and its contents, information or data may not be reproduced, redistributed or passed on, directly or indirectly.

Neither Angel Broking Limited, nor its directors, employees or affiliates shall be liable for any loss or damage that may arise from or in connection with the use of this information.



